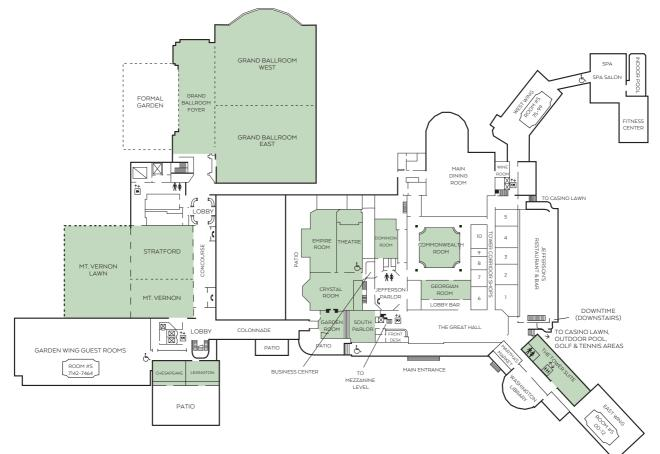
OMNI® HOTELS & RESORTS

MAIN LEVEL SPECIFICATIONS



MAIN LEVEL SPECIFICATIONS

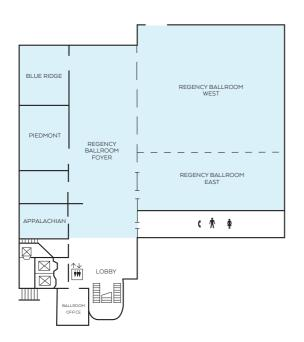
	SQUARE FOOTAGE	DIMENSIONS	CEILING HEIGHT	BANQUET	THEATER	CLASSROOM	RECEPTION	CONFERENCE	U-SHAPE	HOLLOW SQUARE	CRESCENT
MAIN LEVEL											
CASINO LAWN	-	-	-	1,200	-	-	2,000	-	-	-	-
CHESAPEAKE	692	24'6" x 28'3"	8'	50	80	40	80	20	24	32	30
COMMONWEALTH	7,225	85' x 85'	12'	380	650	250	450	50	55	75	228
CRYSTAL	2,668	58' x 46'	18' 11"	120	200	-	300	-	-	-	72
DOMINION	1,624	29' x 56'	11′	80	100	72	80	32	32	40	48
EMPIRE	3,094	91' x 34'	13' 11"	180	250	150	300	48	56	68	108
GARDEN ROOM	1,020	34'x30'	-	-	-	-	-	-	-	-	-
GEORGIAN	1,716	66' x 26'	12'	-	-	-	120	-	-	-	-
GRAND BALLROOM	13,485	93' x 145'	22'	1,000	1,200	1,000	1,200	-	200	250	600
GRAND BALLROOM EAST	6,138	93' x 66'	22'	450	550	450	550	-	75	100	270
GRAND BALLROOM FOYER	4,200	150' × 28'	30'	-	-	-	400	-	-	-	-
GRAND BALLROOM WEST	7,347	93' x 79'	22'	550	650	550	650	-	125	150	330
LEXINGTON	692	24'6" x 28'3"	8'	50	80	40	80	20	24	32	60
MOUNTAIN LODGE	3,479	71' × 49'	9'	120	-	-	200	-	-	-	-
MT. VERNON	2,053	56'3" x 36'6"	12' 8"	80	100	60	100	30	34	40	48
MT. VERNON - STRATFORD	4,922	56'3" x 87'6"	12' 8"	140	200	130	200	50	55	60	84
SHOOTING CLUB PAVILION	1,702	32'5" x 52'6"	9'3"-14'8"	140	-	-	200	-	-	-	-
SOUTH PARLOR	1,312	41' × 32'	-	-	-	-	-	-	-	-	-
STRATFORD	2,868	56'3" x 51'	12' 8''	100	120	80	120	40	44	50	60
THEATRE	1,815	55' x 33'	22' 6"	-	270	-	-	-	-	-	-
TOWER SUITE	1,975	84' x 18'	12'	40	60	36	130	-	-	-	24

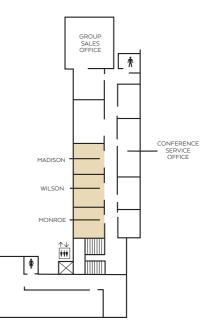
Meeting room capacities were determined by use of the "Arranger & Comfort Calculator," a standardized meeting room capacity measurement system used by Meeting Professionals International. Banquet capacities are based on 60" rounds, 10 per table; 72" rounds, 12 per table.

OMNI® HOTELS & RESORTS

GROUND LEVEL

MEZZANINE LEVEL





GROUND AND MEZZANINE LEVEL SPECIFICATIONS

	SQUARE FOOTAGE	DIMENSIONS	CEILING HEIGHT	BANQUET	THEATER	CLASSROOM	RECEPTION	CONFERENCE	U-SHAPE	HOLLOW SQUARE	CRESCENT
GROUND LEVEL											
APPALACHIAN	775	25' x 31'	11'	50	50	35	50	28	32	38	30
BLUE RIDGE	1,178	38' x 31'	11'	60	80	50	60	48	45	50	36
PIEDMONT	1,178	38' x 31'	11'	60	80	50	60	48	45	50	36
REGENCY BALLROOM	10,368	128' x 81'	15'	900	1,000	650	1,000	-	140	158	540
REGENCY BALLROOM EAST	4,050	50' x 81'	15'	320	350	250	350	68	44	56	192
REGENCY BALLROOM FOYER	2,808	117' x 24'	13'	-	-	-	150	-	-	-	-
REGENCY BALLROOM WEST	6,318	78' x 81'	15'	580	650	400	580	68	82	100	348
MEZZANINE LEVEL											
MADISON	390	26' x 15'	9'	-	-	-	-	16	-	-	-
MONROE	450	30' x 15'	9'	-	-	-	-	16	-	-	-
WILSON	443	29'6" × 15'	9'	-	-	-	-	16	-	-	-

Meeting room capacities were determined by use of the "Arranger & Comfort Calculator," a standardized meeting room capacity measurement system used by Meeting Professionals International. Banquet capacities are based on 60" rounds, 10 per table; 72" rounds, 12 per table.